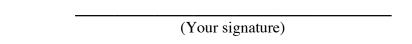
NAME (Print):		Chemistry 320M/328M Dr. Brent Iverson 3rd Midterm November 17, 2022		
SIGNATURE:	:			
	Please print the first three letters of your last name in the three boxes			

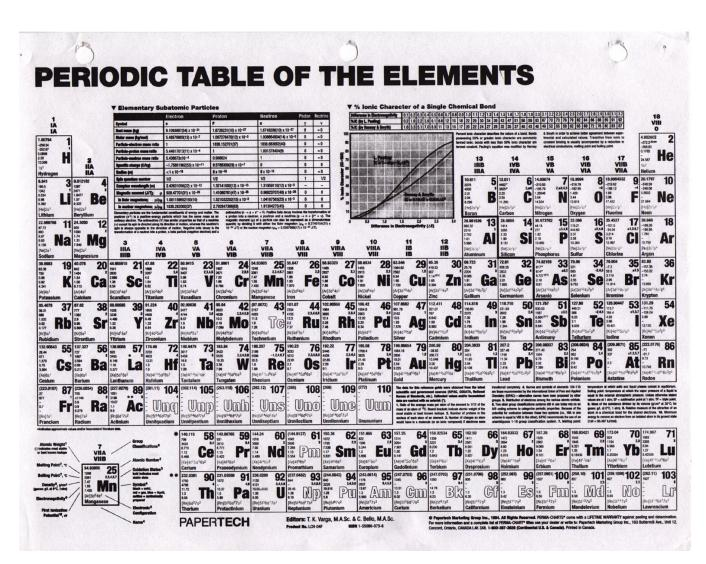
Please Note: Please take your time. We are giving you three hours to take this exam. The idea is to give you enough time to show us what you know, not how fast you can draw structures. Please take all the time you need to draw the best possible structures that you can! Do not be surprised if you are comfortable leaving the exam before 9 PM.

FINALLY, DUE TO SOME UNFORTUNATE RECENT INCIDENTS YOU ARE NOT ALLOWED TO INTERACT WITH YOUR CELL PHONE IN ANY WAY. IF YOU TOUCH YOUR CELL PHONE DURING THE EXAM YOU WILL GET A "0" NO MATTER WHAT YOU ARE DOING WITH THE PHONE. PUT IT AWAY AND LEAVE IT THERE!!!

Student Honor Code

"As a student of The University of Texas at Austin, I shall abide by the core values of the University and uphold academic integrity."





Compo	ound	pK _a
Hydrochloric acid	<u>H</u> -Cl	-7
Protonated alcohol	⊕ RCH ₂ O <mark>H</mark> 2	-2
Hydronium ion	<u>H</u> ₃O [⊕] O	-1.7
Carboxylic acids	O R-CO- <u>H</u>	3-5
Thiols	RCH₂S <mark>H</mark>	8-9
Ammonium ion	H ₄ N [⊕]	9.2
β-Dicarbonyls	O O RC-C <mark>H</mark> 2-CR'	10
Primary ammonium		10.5
β-Ketoesters	O O RC-C <u>H</u> ₂ -COR'	11
β-Diesters	II II ROC−C <mark>H</mark> 2·COR'	13
Water	HO <mark>H</mark>	15.7
Alcohols	RCH ₂ OH	15-19
Acid chlorides	RCH ₂ -CCI	16
Aldehydes	RC <mark>H₂-</mark> CH	18-20
Ketones	RC <mark>H₂-</mark> CR'	18-20
Esters	O RC <mark>H</mark> 2-COR'	23-25
Terminal alkynes	RC≡C— <u>H</u>	25
LDA	\underline{H} -N(i -C $_3$ H $_7$) $_2$	40
Terminal alkenes	R ₂ C=C- <u>H</u>	44
Alkanes	CH₃CH₂- <u>H</u>	51

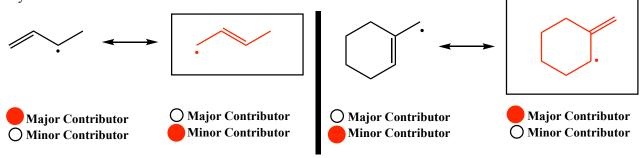
1. (2 pts) What is the most important question in organic chemistry?

Where are the electrons?

2. (6 pts) Amides are best represented as the hybrid of three contributing structures. Draw the second and third important contributing structures in the spaces provided, including all lone pairs and formal charges. For the two structures on the left in each problem, use arrows to indicate the movement of electrons to give the structures you drew. There is no need to draw any circles around any of these contributing structures. You might want to read these directions again to make sure you know what we want

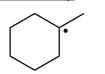
3. (9 pts.) For the following structures, write the hybridization state of each atom that is indicated with an arrow.

4. (16 pts total) Draw the other important contributing structure for the following two allylic radicals. Under each structure, fill in the appropriate circle to indicate major and minor contributors to the overall resonance hybrid.



5. (4 pts each) For the following lists of structures, fill in the circles to indicate which structure is the most stable or most reactive/reactive and which is the least stable or least/not reactive. You do not have to fill in any circles for molecules of intermediate stability or intermediate reactivity.

Radical Stability







Most Stable
Least Stable



○ Most Stable○ Least Stable



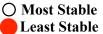
○ Most Stable○ Least Stable

Carbocation Stability











○ Most Stable○ Least Stable



○ Most Stable○ Least Stable

Alkene Stability



○ Most Stable○ Least Stable



Most StableLeast Stable

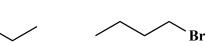


● Most Stable ○ Least Stable

Most StableLeast Stable

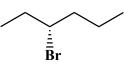
Reactivity in an S_N2 Reaction

○ Most Reactive○ Least Reactive

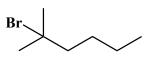


Most Reactive

Least Reactive



○ Most Reactive○ Least Reactive



○ Most ReactiveLeast Reactive

Reactivity in an E2 Reaction

ReactiveNot Reactive

Reactive

Not Reactive

6. (4 pts) For the following list of structures, fill in the circles to indicate which structure has the highest boiling point, and which one has the lowest boiling point. You do not have to fill in any circles for molecules of intermediate boiling point.

Boiling Point

7. (4 pts) For the following list of structures, fill in the circles to indicate which structure has the highest solubility in water, and which one has the lowest solubility in water. You do not have to fill in any circles for molecules of intermediate solubility.

Water Solubility

8. (8 pts) Drawn below are four conformations of the molecule (3R, 4S)-3-bromo-4-methylhexane. Indicate any of the conformations that, **as drawn**, would be able to react through an E2 mechanism with a strong base.

In the box, draw the product of the E2 reaction of (3R,4S)-3-bromo-4-methylhexane with strong base.

$$H_3CH_2C$$
 H_3CH_2C
 H
 H_3CH_2C
 H
 H_3CH_2C
 H_3C
 H

9. (20 pts) Consider the following statements that refer S_N1 , S_N2 , E1, E2, or a **radical chain reaction** mechanism. Fill in the circles to indicate to which mechanism(s) each statement applies.

A. A reaction that involves "scrambling" of stereochemistry at the site of reaction.	$\begin{array}{c} \bigcirc S_N 2 \\ \hline \bullet S_N 1 \end{array}$	○ E2○ E1	O Radical chain reaction
B. A reaction that involves initiation, propagation and termination steps.	$\begin{array}{c} \bigcirc S_N 2 \\ \bigcirc S_N 1 \end{array}$	○ E2 ○ E1	Radical chain reaction
C. A reaction that involves an anti-periplanar transition state.	\bigcirc S _N 2 \bigcirc S _N 1	● E2 ○ E1	O Radical chain reaction
D. A reaction observed when tertiary haloalkanes react with any nucleophile that is not a very weak base.	$\begin{array}{c} \bigcirc S_N 2 \\ \bigcirc S_N 1 \end{array}$	● E2 ○ E1	O Radical chain reaction
E. A reaction in which the predominant product is predicted by Zaitsev's rule.	\bigcirc $S_N 2$ \bigcirc $S_N 1$	E2 E1	O Radical chain reaction
F. A reaction that will occur when Br ₂ and light are used with an alkane.	\bigcirc $S_N 2$ \bigcirc $S_N 1$	○ E2 ○ E1	Radical chain reaction
G. A reaction obeserved when secondary haloalkanes react with a nucleophile that is a very weak base (as solvent).	\bigcirc S_N^2 \bigcirc S_N^1	○ E2 ● E1	O Radical chain reaction
H. A reaction observed when primary haloalkanes react with any nucleophile.	S_N^2 OS_N^1	○ E2 ○ E1	O Radical chain reaction
I. A reaction that causes InVERSiON of sterechemistry at the site of reaction.	\bigcirc $S_N 2$ \bigcirc $S_N 1$	○ E2 ○ E1	O Radical chain reaction
J. A reaction that is favored for secondary haloalkanes when a nucleophile that is NOT a strong base and is also NOT a very weak base is used	S_N^2 OS_N^1	○ E2 ○ E1	O Radical chain reaction
K. A reaction mechanism that involves a carbocation intermediate.	\bigcirc $S_N 2$ \bigcirc $S_N 1$	○ E2 ● E1	O Radical chain reaction
L. A reaction mechanism that involves a radical intermediate.	$\bigcirc S_N 2$ $\bigcirc S_N 1$	○ E2 ○ E1	Radical chain reaction
M. A reaction mechanism that involves only a transition state, no intermediate.	S_N^2 OS_N^1	● E2 ○ E1	O Radical chain reaction
N. A reaction mechanism that is seen when 2° and 3° alcohols react with H-X.	\bigcirc S_N^2 \bigcirc S_N^2	○ E2 ○ E1	O Radical chain reaction
O. A reaction mechanism that is seen when 2° and 3° alcohols react with H_2SO_4 (no added water).	\bigcirc S_N^2 \bigcirc S_N^1	○ E2 ● E1	○ Radical chain reaction

10. (5 pts) For the following molecules, circle the H atom(s) that are most likely to react during a free radical halogenation reaction using Br_2 and light. If more than one H atom ties as the most reactive on the molecule, circle all of the most reactive ones.

11. (8 pts.) Fill in the circle to indicate the pH at which the species shown will be the prodominant one. Fill in the circle next to the "X" under a species that cannot predominant at any pH.

The pKa of a carboxylic acid (RCO₂H) is generally in the 4-5 range. The pKa of ammonium ions (RNH₃ $^{\oplus}$) is in the 9-10 range and that of -OH groups is in the 15-16 range.

$$\begin{array}{c|c} \oplus & & H & O \\ H_3N & & & H & O \\ O & & & H & O \\ \end{array}$$

- pH 2.0 pH 12.0
- pH 7.0 X

$$\begin{array}{c|c} & & & & \\ & & & \\ & & & \\ & & & \\ & & & \\ & & & \\ & & & \\ & & & \\ & & & \\ & & & \\ & & & \\ & & & \\ & & & \\ & & & \\ & & & \\ & \\ & & \\ & & \\ & & \\ & & \\ & & \\ & & \\ & & \\ & & \\ & & \\ & & \\ & & \\ & & \\ & & \\ & &$$

- O pH 2.0 O pH 12.0
- pH 7.0 X

- pH 2.0 pH 12.0
- pH 7.0

- pH 2.0 pH 12.0
- pH 7.0 **■** X

12. (17 pts total) For the $S_N 2$ reaction below, draw the key transition state that leads to the product. Also draw the product(s). In the transition state, use dotted/dashed lines to indicate bonds that are in the process of being broken or made. Write all lone pairs and all formal charges. On the starting structures, draw all appropriate arrows to indicate the flow of electrons. Use wedges and dashes to indicate stereochemistry as appropriate and write "racemic" if that term applies.

13. (8 pts) For the following four sets of reagents you have seen in various bond-making steps in mechanisms, **fill in the circle to inidicate which of the two species is the nucleophile.** DO NOT WRITE THE PRODUCTS OF THESE STEPS, we only want to see circles filled-in here!!

14. (5 or 6 pts each) The following reactions all involve chemistry of haloalkanes. Fill in the circle above the arrow to indicate the mechanism that will be followed (S_N 2, E2, etc.). Then draw only the predominant product or products and please remember that you must draw the correct stereoisomers. For S_N 1/E1 reactions you must draw all significant products (including all stereoisomers).

B.
$$I \mapsto HO \bigcirc_{Na} \bigoplus_{Na} \bigoplus_{Na} OE2$$

D. +
$$CH_3OH$$
 $OS_N2 OE2$ $OS_N1/E1$

E.
$$Br$$
+ $OS_N 1/E 1$
 $OS_N 1/E 1$

F.
$$CH_2CH_3$$

$$+ CH_3O Na$$

$$CH_2CH_3$$

$$+ CH_3O Na$$

$$CH_2CH_3$$

$$+ CH_3O Na$$

$$CH_3$$

15. (34 pts total) Complete the following mechanism for the free radical addition of HBr to an alkene. Use appropriate arrows to show movement of electron density, and show all non-bonding electrons as dots and show any formal charges. If any of the species are really a racemic mixtures of enantiomers, you only need to draw one stereoisomer and write "racemic". Note that for the termination step, you only need to draw one of the three possible examples of termination.

Initiation

$$R = 0 - 0 - R$$

$$peroxide$$

$$rac{hv}{or heat}$$

$$rac$$

Propagation

$$\begin{array}{c} H \\ H \\ H \\ H \\ \end{array}$$

$$\begin{array}{c} H \\ H \\ H \\ \end{array}$$

$$\begin{array}{c} H \\ H \\ \end{array}$$

$$\begin{array}{c} H \\ H \\ H \\ \end{array}$$

$$\begin{array}{c} H \\ H \\ \end{array}$$

Termination (You only need to show one of the three possible termination steps)

Products

Signature	Pg 9	(20)
-----------	------	------

16. (20 pts) Complete the mechanism for the following acid-catalyzed alcohol dehydration reaction. Be sure to show arrows to indicate movement of <u>all</u> electrons, write <u>all</u> lone pairs, <u>all</u> formal charges, and <u>all</u> the products for each step. Remember, I said <u>all</u> the products for each step. YOU ONLY NEED TO DRAW ONE STEREOISOMER OF A CHIRAL INTERMEDIATE OR PRODUCT (using wedges and dashes as appropriate) IF A NEW CHIRAL CENTER IS CREATED IN AN INTERMEDIATE OR PRODUCT, MARK IT WITH AN ASTERISK AND LABEL THE MOLECULE AS "RACEMIC" IF APPROPRIATE. In the three boxes provided, write which of the 4 most common mechanistic elements describes each step (make a bond, break a bond, etc.).

There is a strong acid present (H_2SO_4) and there are no electrophiles so the only choice is to "add a proton" to the only lone pairs on the alcohol, namely the O atom of the alcohol group.

This is a great leaving group.

There is no nucleophile/ electrophile present and taking a proton away goes back to where we started so not productive. Noting the presence of a great leaving group (H₂O) "Break a bond" is the only reasonable choice.

Note the overall similarity to an E1 reaction mechanism here.

Knowing that the product is an alkene, the only logical step is "Take a proton away", with water being the base as indicated by its placement over the arrow for you. Note that "anti-periplanar" is not relevant here because it is a cation, but we had to consider Zaitzev's rule to remove the H atom that gives the most stable *E* (*trans*) alkene product.

17. (24 pts) Fill in the box with the product(s) that are missing from the chemical reaction equations. Draw only the predominant regioisomer product or products (i.e. Markovnikov or non-Markovnikov, etc.) and please remember that you must draw the structures of all the product stereoisomers using wedges and dashes to indicate stereochemistry. When a racemic mixture is formed, you must write "racemic" under both structures EVEN THOUGH YOU DREW BOTH STRUCTURES.

18. (18 pts) For the following reactions, fill in the box with the predominant starting materials, product(s) or reagent(s) necessary to complete the following syntheses. You must indicate stereochemistry with wedges and dashes. You must draw all stereoisomers produced as predominant products and write "racemic" under the structures when appropriate.

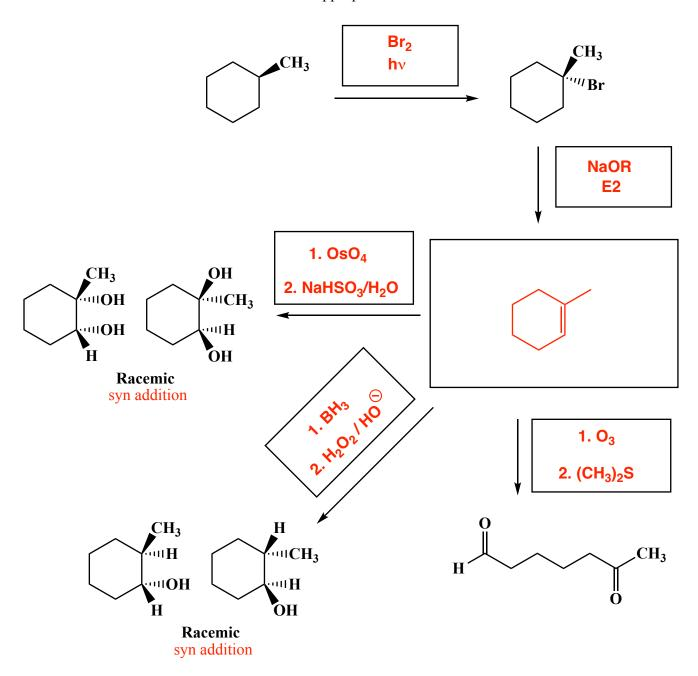
19. (6 pts) The following two reactions take a little more thought. Fill in the box with only the predominant regioisomer product or products and please remember that you must draw the structures of all the product stereoisomers using wedges and dashes to indicate stereochemistry. When a racemic mixture is formed, you must write "racemic" under both structures EVEN THOUGH YOU DREW BOTH STRUCTURES.

I am giving you some extra room to work through these

19. (6 pts) The following two reactions take a little more thought. Fill in the box with only the predominant regioisomer product or products and please remember that you must draw the structures of all the product stereoisomers using wedges and dashes to indicate stereochemistry. When a racemic mixture is formed, you must write "racemic" under both structures EVEN THOUGH YOU DREW BOTH STRUCTURES.

I am giving you some extra room to work through these

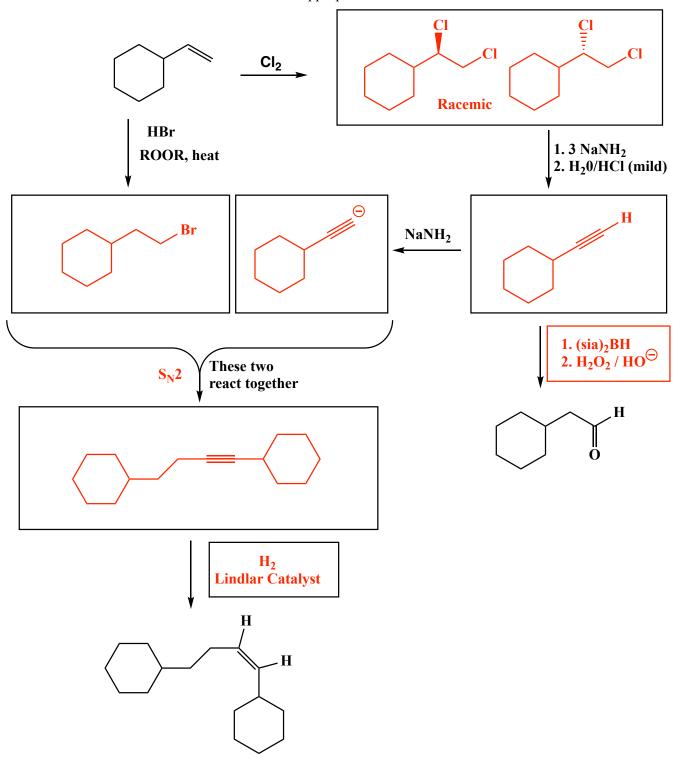
20. (13 pts) For the following reactions, fill in the box with the **predominant product(s)** or **reagent(s)** necessary to complete the following syntheses. You must indicate stereochemistry with wedges and dashes. You must draw all stereoisomers produced as predominant products and write "racemic" under the structures when appropriate.



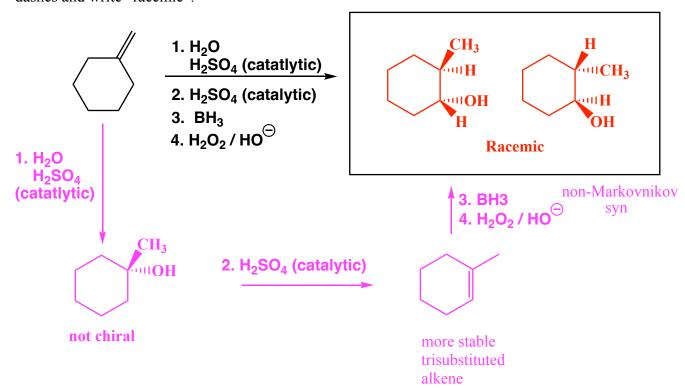
Signature	Ρσ 15
Signature	1 g 13

21. (21 pts) For the following reactions, fill in the box with the **predominant product(s)** or **reagent(s)** necessary to complete the following syntheses. You must indicate stereochemistry with wedges and dashes. You must draw all stereoisomers produced as predominant products and write "racemic" under the structures when appropriate.

(21)



22. (8 pts) For the following sequence of reactions, **draw the final product(s)**. You only need to draw **the very last product(s) in the box provided**, although feel free to draw any other structures in the empty space provided. We will only grade the structure(s) in the box. As always, if a racemic mixture is created you need to draw both enantiomers using wedges and dashes and write "racemic".



23. (7 pts) This is your first synthesis problem. You need to show how the starting material can be converted into the product(s) shown. You may use any reactions we have learned provided that the product(s) you draw for each step is/are the predominant one(s). Show all the reagents you need. Show each molecule synthesized along the way and be sure to pay attention to the regiochemistry and stereochemistry preferences for each reaction. You must draw all stereoisomers formed, and use wedges and dashes to indicate chirality at each chiral center. Write racemic when appropriate. All the carbons of the product must come from carbons of the starting materials. Do not be intimidated by the complicated nature of these molecules. Recognize the product as something you have seen. You can do this! Seriously, I would not BS you!

8 carbons 8 carbons CH₂CH₃ CH₂CH₃ CH₂CH₃ ····ICH3 чиСН3 шСН3 шОН шСН3 шΗ CH_3 Br Not racemic, these are diasteromers hν CH₂CH₃ CH₂CH₃ CH₂CH₃ ···IICH₃ C'''/CH₃ шCH₃ **NaOR** ш<mark>Br</mark> ™CH₃ **E2** CH_3 Br CH₃ Zaitsev product Not racemic, these are

diastereomers